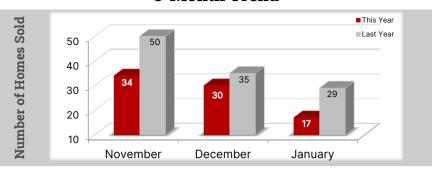
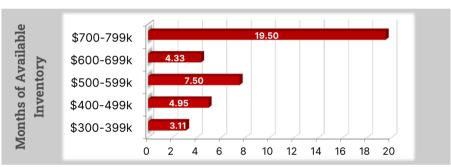
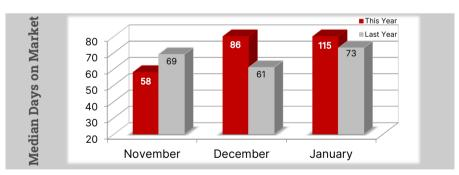
## 3-Month Trend











Copyright 2023, Atha Team LLC. This information was gathered from Keller Williams, The National Association of Realtor, CoreLogic data analysis firm, Montrose Association of Realtors, InfoSparks and the Mortgage Brokers Association. This data is considered accurate, but is not guaranteed.

## **January**

3 Month Trend Year-Over-Year



## MEDIAN SALES PRICE

The three month median sales price has increased 7.86% over the last year.

96.90%

AVG. SALES TO LIST PRICE

7.9

MONTHS OF AVAILABLE INVENTORY

115

MEDIAN DAYS ON MARKET

The median number of days on market has increased 21.62% over the last year.